

Citation for the published version:

Viaene, S., Sarzi, M., Baes, M., & Puerari, I. (2018). NGC 5626: a massive fast rotator with a twist. Monthly Notices of the Royal Astronomical Society, 474(1), L47-L51. DOI: 10.1093/mnrasl/slx192

Document Version: Accepted Version

Link to the final published version available at the publisher:

https://doi.org/10.1093/mnrasl/slx192

This article has been accepted for publication in Monthly Notices of the Royal Astronomical Society. © 2018 The Author(s). Published by Oxford University Press on behalf of the Royal Astronomical Society. All rights reserved.

General rights

Copyright© and Moral Rights for the publications made accessible on this site are retained by the individual authors and/or other copyright owners.

Please check the manuscript for details of any other licences that may have been applied and it is a condition of accessing publications that users recognise and abide by the legal requirements associated with these rights. You may not engage in further distribution of the material for any profitmaking activities or any commercial gain. You may freely distribute both the url (http://uhra.herts.ac.uk/) and the content of this paper for research or private study, educational, or not-for-profit purposes without prior permission or charge.

Take down policy

If you believe that this document breaches copyright please contact us providing details, any such items will be temporarily removed from the repository pending investigation.

Enquiries

Please contact University of Hertfordshire Research & Scholarly Communications for any enquiries at rsc@herts.ac.uk

NGC 5626: a massive fast rotator with a twist

S. Viaene 1,2* , M. Sarzi 2 , M. Baes 1 , I. Puerari 3 ** Sterrenkundig Observatorium, Universiteit Gent, Krijgslaan 281, B-9000 Gent, Belgium

- ²Centre for Astrophysics Research, University of Hertfordshire, College Lane, Hatfield AL10 9AB, UK

Accepted 2017 November 22. Received 2017 November 5; in original form 2017 September 5.

ABSTRACT

We present a kinematic analysis of the dust-lane elliptical NGC 5626 based on MUSE observations. These data allow to robustly classify this galaxy as a fast rotator and to infer a virial mass of $10^{11.7} M_{\odot}$, making it one of the most massive fast rotators known. In addition, the depth and extent of the MUSE data reveal a strong kinematic twist in the stellar velocity field (by up to 45 degrees beyond $1.5R_e$). A comparison with the ATLAS^{3D} sample underlines the rareness of this system, although we show that such a large-scale kinematic twist could have been missed by the ATLAS^{3D} data due to the limited spatial sampling of this survey (typically extending to $0.6R_e$ for massive ETGs). MUSE thus has the potential to unveil more examples of this type of galaxies. We discuss the environment and possible formation history of NGC 5626 and finally argue how a merger between the Milky Way and Andromeda could produce a galaxy of the same class as NGC 5626.

Key words: galaxies: individual: NGC 5626 - galaxies: fundamental: parameters -

INTRODUCTION

The classification of early-type galaxies (ETGs) has been revolutionised in the past decades. The classic E0-E6 classification of Hubble (1936) was largely based on inclination. Kormendy & Bender (1996) proposed a photometric classification based on boxiness/disciness of optical isophotes, which better reflects the dynamical state of the galaxy. The advent of integral field spectroscopy surpassed the photometric division of elliptical and lenticular galaxies. Instead, ETGs are now considered to be either fast or slow rotators (see e.g. Emsellem et al. 2007, 2011, and Cappellari 2016 for reviews). It has become common practice to classify a galaxy's rotational class based on the λ_R parameter, originally proposed by Emsellem et al. (2007). This metric is a proxy for stellar angular momentum per unit mass, with higher values for fast rotators and lower λ_R for slow rotators.

Fast rotators tend to have regular and symmetric velocity fields, and have no misalignment between the photometric and kinematic position angle (PA). They are intrinsically flatter and anisotropic, and often exhibit stellar discs (Krajnović et al. 2011; Weijmans et al. 2014). Fast rotators are generally less massive than slow rotators, but are more numerous and make up around 70% of the total stellar mass in ETGs (Emsellem et al. 2011).

On the other hand, slow rotators include the most massive ETGs and are found to be intrinsically rounder. Their

velocity field are more chaotic, and frequently include twists, decoupled cores, etc. More often than not, there is a misalignment between their kinematic and photometric PA (see e.g. Krajnović et al. 2011, for a more detailed account of the subclasses of slow rotators).

The origin of this dichotomy is much debated, and several formation mechanisms have been proposed to create both types of ETGs. The current understanding is that mergers play a crucial role, but the details are unclear. The progenitors of ETGs are likely normal star-forming galaxies. Gas-rich minor mergers maintain the galaxy's angular momentum, while dry minor mergers trigger disc instabilities and transform the galaxy into a more spheroidal shape (Emsellem et al. 2007). A series of minor mergers can thus create a fast rotator, where the balance between dry and wet mergers determines the value of λ_R . Alternatively, as shown in hydrodynamical simulations, major mergers can also result in a fast rotator, if the orbital and spin parameters are favourable (Jesseit et al. 2009; Hoffman et al. 2010; Bois et al. 2011; Naab et al. 2014).

The story is less clear for slow rotators. Robertson et al. (2006) argue that slow-rotator progenitors must first have undergone gas-rich minor mergers to explain the tilt in the fundamental plane. To then remove angular momentum over time, various scenarios are possible. A series of dry minor mergers can decrease λ_R as for the fast rotators. Alternatively, major mergers with discs of opposite spin are possible (Puerari & Pfenniger 2001; Cappellari et al. 2007; Jesseit et al. 2009; Hoffman et al. 2010; Bois et al. 2011; Naab et al.

³ Instituto Nacional de Astrofísica, Optica y Electrónica, Calle Luis Enrique Erro 1, 72840 Santa María Tonantzintla, Puebla, Mexico

^{*} E-mail: sebastien.viaene@ugent.be

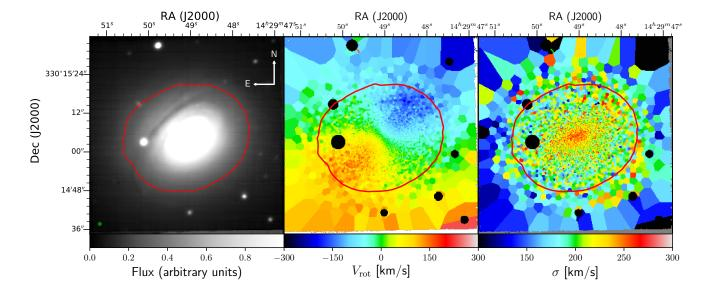


Figure 1. Left: integrated flux of the MUSE IFU spectra of NGC 5626. Middle: Voronoi binned radial velocity field of the stellar component, clearly showing a twist with radius. Right: the corresponding velocity dispersion map. The red contour corresponds to the flux level of one effective radius ($R_e = 18.3$) arcsec. Black circles are masked out foreground stars.

2014). For the most massive slow rotators, which are found at the center of clusters (Krajnović et al. 2011), a sequence of dry mergers is the most likely scenario. Galaxies that merge with the slow rotator will automatically have lower gas fractions due to environmental stripping of their gas.

In this context we will show in this letter that NGC 5626 is a peculiar case, exhibiting kinematic and photometric properties of both slow and fast rotators. This galaxy is indeed a regular rotator with an absolute K-band magnitude of $M_K=-25.5$, which already is as massive as fast rotators get. More strikingly, its velocity field shows a strong kinematic misalignment, which is highly unusual for fast rotators.

Throughout this work, we adopt a distance of 98.4 Mpc for the galaxy.

2 DATA & STELLAR KINEMATICS EXTRACTION

We have acquired MUSE (Bacon et al. 2010) integral field spectroscopy for NGC 5626 during the instrument's Science Verification phase (run 60.A-9325(A)). A total integration time of 2 hours on source was split into four exposures, rotated by 90 degrees each time. The data were reduced using the standard pipeline, version 1.0. We refer to Viaene et al. (2017) for further details on the data acquisition and processing.

Before extracting the stellar and gas kinematics of NGC 5626 using the pPXF and GandALF programs of Cappellari & Emsellem (2004) and Sarzi et al. (2006), we proceeded to spatially bin the background-subtracted MUSE cube. First, we quantify the precision on the velocity and velocity dispersion as a function of the S/N of the spectra. For our science goals, a sufficient precision of 11 and 14 $\rm km\,s^{-1}$ (on the stellar velocity and velocity dispersion, respectively) is reached for a S/N of 30. This target was then achieved

using the Voronoi-binning procedure decribed in Cappellari & Copin (2003).

We then followed the approach of Sarzi et al. (2010) and Emsellem et al. (2014), extracting nine high-S/N aperture spectra across different regions in NGC 5626 (from the center to the outermost regions probed by our MUSE observations) and obtained high-quality pPXF and GandALF fits to these spectra using the entire MILES stellar library (Sánchez-Blázquez et al. 2006; Falcón-Barroso et al. 2011). In this way we also derive two sets of nine optimal stellar templates (one from the pPXF fit the other from the GandALF fit, differing essentially in their wavelength range). These two sets of optimal templates are then used to perform a fast and accurate fit to each Voronoi-bin. Throughout our analysis the pPXF and GandALF fits were done in the 5050 - 6000 Å and 4750 - 7500 Å wavelength regions, respectively. Fig. 1 shows the final pPXF maps for the stellar velocity and velocity dispersion, together with the 'white-light' MUSE reconstructed image of NGC 5626. For the GandALF gas kinematics we refer the reader to Fig. 3 of Viaene et al. (2017). High-order velocity moments and emission-line fluxes are also available.

3 ANALYSIS & RESULTS

We first place NGC 5626 in the context of the ATLAS^{3D} sample. There are no morphological disturbances around the galaxy, so we can assume that the virial mass is a good approximation of the dynamical mass. As such, we can use the prescription of Cappellari et al. (2006), where $M_{\rm vir} \approx 5.0 R_e \sigma_e^2/G$. We find $M_{\rm vir} \approx 5.4 \times 10^{11} M_{\odot}$, which is at the high end of the ATLAS^{3D} mass distribution (Fig. 2). In fact, it lies above the threshold of $2 \times 10^{11} M_{\odot}$, set by Cappellari (2016), beyond which slow rotators dominate in number.

The MUSE field-of-view is too small to accurately determine the effective radius of the galaxy. We therefore chose

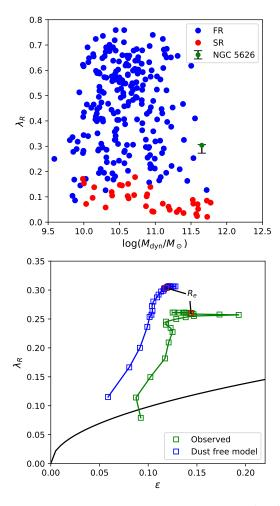


Figure 2. Top: λ_R vs. dynamical mass estimates. ATLAS^{3D} fast and slow rotators are coloured in blue and red, respectively. The dynamical mass for NGC 5626 was found to be $\log(M_{\rm vir}/M_{\odot})=11.7$, and plotted in green. The λ_R value for NGC 5626 is the one from the dust-free model at $1R_e$. The error bar indicates the difference in λ_R when exploring the $1-1.5R_e$ range, and changing between observed image and dust-free model. Bottom: specific angular momentum λ_R vs. apparent flattening ϵ . Green points are measurements for NGC 5626 in radial bins of 1 arcsec (going roughly from bottom left to top right). The blue points show the measurements for the dust free model of NGC 5626 from Viaene et al. (2017). The values for $1R_e$ are highlighted in red. The black line corresponds to the division line for fast and slow rotators as proposed by Emsellem et al. (2011).

to use the same R_e formula as used for ATLAS^{3D} galaxies (see eq. (6) in Cappellari et al. 2011a). This relies on the median $R_e = 10.8''$ listed in the 2MASS-XSC (Jarrett et al. 2000), multiplied by 1.7 to account for the 2MASS sensitivity limits. This brings the effective radius for NGC 5626 at $R_e = 18.3$ arcsec.

To quantify the rotational state of NGC 5626, we follow the objective approach of Emsellem et al. (2011). The ellipticity, ϵ was computed for each radial bin in the total flux image. Based on the ellipticity, we then determined the specific angular momentum, λ_R , in concentric elliptical regions out to $1.5R_e$. We plot all radial measurements in the $\lambda_R - \epsilon$ diagram in Fig. 2.

The dust lane in NGC 5626 reduces the flux in the dust

lane, and induces an apparent flattening of the isophotes, thus affecting the determination of ϵ and λ_R . The green curve in the botom panel of Fig. 2 indeed shows that λ_R increases quickly with radius (as expected), but then the trend suddenly reverses and the ellipticity decreases beyond $1R_e$. We therefore perform the same analysis on the dust free model of NGC 5626. This model was presented in Viaene et al. (2017) and relies on Multi-Gaussian Expansion fitting (Cappellari 2002) of the regions without dust extinction. The result is a shift towards lower ϵ as the dust lane no longer causes an apparent flattening of the stellar distribution. The evolution of λ_R is also more natural, gradually rising with ϵ and galactocentric radius (see e.g. Emsellem et al. 2011). These authors also propose a division line to classify fast and slow rotators (black line in Fig. 2). At one effective radius, we obtain $\lambda_R = 0.31$ and $\epsilon = 0.12$, which unambiguously classifies NGC 5626 as a fast rotator.

The determination of λ_R also allows us to place the galaxy in the $\lambda_R - M_{\rm dyn}$ plane, together with the ATLAS^{3D} sample (Fig. 2, top panel). NGC 5626 again stands out as one of the most massive of the galaxies. Only one fast rotator is more massive (M60), but has a low λ_R and is on the border of slow rotator classification.

A striking outcome of our stellar-kinematics extraction is a high-quality map of the rotational velocity, which exhibits a strong twist towards the outer regions (Fig. 1). We perform a tilted-ring model fit (for details, see e.g. Rogstad et al. 1974; Battaglia et al. 2006) to the velocity map to quantify the radial variation in PA_{kin}. Fig. 3 (left panel) shows this radial profile, along with the ones for PA_{phot}, derived using the standard IRAF-ellipse routine on the observed and dust-free white-light image. $\mathrm{PA}_{\mathrm{kin}}$ increases linearly with radius within $1R_e$ and the rise accelerates beyond that. In contrast, PA_{phot} shows a slight decline. The radial profiles are limited to $1.5R_e$ in order to have the full ellipse in the FOV. However, along the kinematic minor axis (green colour in Fig. 1, middle), we can visually trace the twist out to $\sim 1.8R_e = R_{\rm max}$. We estimate the position angle of the kinematic minor axis to be $\sim 90^{\circ}$ at this radius. Adding 90° to obtain the PA of the kinematic major axis, this projection is shown in Fig. 3.

The significant twist also leads to a large kinematic misalignment Ψ , which is defined as the difference between PA_{kin} and PA_{phot} . This misalignment, which persists also in the central region, is shown in the context of ${\rm ATLAS^{3D}}$ in Fig. 3 (middle panel). The misalignments for these galaxies were computed using kinemetry (Krajnović et al. 2011). For NGC 5626, a kinemetry fit provides good agreement with the tilted-ring method up to $1R_e$, but does not accurately capture the sharp PA_{kin} increase beyond that radius. Hence, we show only the tilted-ring results for NGC 5626. Among the fast rotators, only a few have a kinematic misalignment as large as the one we observe in NGC 5626, in particular beyond R_e . In fact, many of the fast rotators that exhibit a misalignment between the kinematic and photometric major axis are either barred or interacting. This makes NGC 5626 even more special as a fast rotator since it is neither barred nor currently interacting.

To quantify kinematic variations such as twists, Krajnović et al. (2011) defined $\Gamma_{\rm kin}^{\rm VAR}$, the standard deviation in the kinematic position angles, measured in radial bins up to R_e (see their figure 6). We find $\Gamma_{\rm kin}^{\rm VAR}=7.1-9.3^\circ$ between

4 S. Viaene et al.

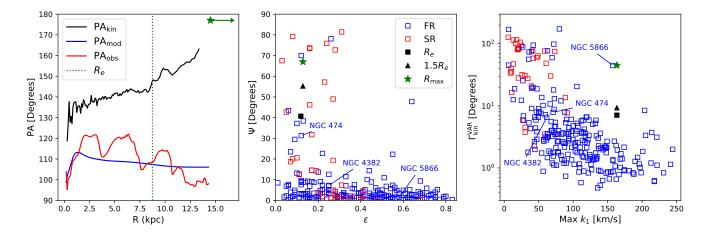


Figure 3. Left: Radial profiles of PA_{kin} as derived from the tilted ring fit, and photometric position angles from the observed (PA_{obs}) and dust-free (PA_{mod}) image. Middle: the kinematic misalignment Ψ vs. ellipticity ϵ . Right: variation of the kinematic PA (Γ_{kin}^{VAR}) vs. the maximum velocity k_1 . The black square and triangle correspond to 1 and 1.5 R_e in NGC 5626. The green star is an estimate for the outermost radius (R_{max}) , based on the kinematic minor axis. ATLAS^{3D} fast and slow rotators are coloured in blue and red, respectively. Labelled galaxies are discussed in the text.

 $1-1.5R_e$. On a plot of $\Gamma_{\rm kin}^{\rm VAR}$ vs. the maximum rotational velocity within those radii (max k_1), the galaxy immediately pops up as an outlier to the main trend (Fig. 3, right panel). This is even more evident when assuming a variation of $\sim 45^{\circ}$, as the kinematic minor axis suggests. The only other galaxy near this location in the plot is NGC 5866, an edge-on Sa galaxy, though only the nucleus was covered in ATLAS^{3D}. The map does not show an obvious twist as in NGC 5626 and it is likely that the $\Gamma_{\rm kin}^{\rm VAR}$ only reflects intrinsic uncertainty measurements.

There are only two ${\rm ATLAS^{3D}}$ galaxies identified as showing regular stellar rotation and smooth kinematic twist: NGC 474 and NGC 4382. Both features are weak compared to NGC 5626, and these systems are no outliers in Fig. 3. Both galaxies contain shells and stellar streams in their outer halo, a clear morphological sign of a recent major interaction. This has not been observed in NGC 5626, though the presence of a dust lane hints at a minor merger (Kaviraj et al. 2012). We also looked for similar kinematic maps in the CALIFA sample of Falcón-Barroso et al. (2017) but did not find a twist as pronounced as the one in NGC 5626. Two galaxies with a kinematic twist were reported in the MAS-SIVE survey by Veale et al. (2017): NGC 1129 and NGC 4874. However, the coarse spatial resolution of their velocity maps make it hard to validate this. In any case, both galaxies are slow rotators and have $M_K < -26$, which is significantly more massive than NGC 5626.

Finally, we quantify the environmental density for NGC 5626 using the three metrics proposed in Cappellari et al. (2011b): ρ_{10} , the density of a sphere containing the 10 nearest neighbours; Σ_{10} , the surface density of a cilinder with height $-300 < \Delta v_{\rm hel} < 300$ km/s and radius containing the 10 nearest neighbours in the cilindrical volume; Σ_3 , as for Σ_{10} , but for the 3 nearest neighbours. We find $\rho_{10}=0.28~{\rm Mpc}^{-3}$, $\Sigma_{10}=2.9~{\rm Mpc}^{-2}$, and $\Sigma_3=8.9~{\rm Mpc}^{-2}$. All three metrics indicate that NGC 5626 lies in an environment of intermediate density, at the edge of Virgo Cluster densities. Cappellari et al. (2011b) argue that galaxies in this regime are likely to have undergone morphological seg-

regation at the small group level. This can include dynamical processes such as cold accretion, close encounters or mergers, but also secular evolution (see also Kormendy & Kennicutt 2004; Debattista et al. 2006; Boselli & Gayazzi 2006).

4 DISCUSSION & CONCLUSIONS

In short, NGC 5626 has properties of both slow and fast rotators. On the one hand, it is very massive and shows a clear kinematic twist. On the other hand, its velocity field is regular and specific angular momentum is relatively high.

Is NGC 5626 truly an exceptional case? The twist is most obvious beyond one effective radius, which means it could have been missed in the ATLAS^{3D} sample due to the limited field of view of the SAURON observations. In fact, for massive galaxies with $M_{\rm dyn} > 10^{11} M_{\odot}$ the ATLAS^{3D} observations extend typically out to $0.6R_e$, whereas for NGC 5626 our MUSE data reach at least to $\sim 1.5R_e$. Outer twists in fast rotators are also not found in the CALIFA (Falcón-Barroso et al. 2017) or MASSIVE (Veale et al. 2017) kinematic maps, despite their larger field-of-view. However, MUSE provides a wider spectral range, and is mounted on a larger telescope than the aforementioned instruments, which allows to better sample the stellar kinematics in the fainter outskirts of galaxies. It is therefore unlikely that galaxies similar to NGC 5626 would be noticed in previous studies. As such, NGC 5626 may not be so unique as it seems today.

Another question is how this galaxy was formed and whether it had a slow or fast rotating progenitor. In fact, though large-scale jumps in the velocity field are often observed among slow-rotators, these correspond to either a) kinematically-decoupled cores and thus to an abrupt change in the kinematic position angle, or b) to two distinct peaks in the velocity dispersion map (which is not the case for NGC 5626) that in fact occur from the superposition of two counter-rotating stellar components in rather flat systems. Alternatively, it is likely that the smooth kinematic twist observed in NGC 5626 may result from an intrinsic triaxial

shape for this galaxy (e.g. Arnold et al. 1994; Mathieu & Dejonghe 1999).

In a series of merger simulations, Bois et al. (2011) are able to generate velocity twists for a few specific configurations. When merging a progenitor Sb galaxy with a smaller, gas-rich Sc galaxy (mass ratio of 2:1) in retrograde orbit, they obtain a large-scale kinematic twist only when decreasing the impact parameter to 35 kpc (a simulation they label 'm21g33rdRm'). In other words, a smooth twist occurs when the galaxies are positioned closer together at the start of their simulation, mimicking a more head-on collision. The merged galaxy also has a λ_R of ~ 0.2 at R_e , only slightly below to our measurement of 0.27 for NGC 5626. Other merger configurations, of the same progenitors, yield instead either kinematically decoupled cores or more disturbed structure in the outer velocity field.

This merging scenario suggests that a galaxy like NGC 5626 could have formed in a gas-rich merger, where the collision was relatively head-on, and could have transformed the galaxy's outer structure to a triaxial shape. Morphologically, the outskirts of NGC 5626 probed by our MUSE observations look rather undisturbed, suggesting that such a major merger happened at least more than ~ 1 Gyr ago, the dynamical timescale at 15 kpc from the center. Deeper images than those provided by 2MASS should be able to establish whether a possible merger happened further down in the past. The dust lane and ionised gas disc (see Viaene et al. 2017) in the inner part could then be the remnant of such a major event. However, it may also come from a more recent interaction (see e.g. Kaviraj et al. 2012). The MUSE spectra indicate some star-formation activity in the dust lane. While a stellar population analysis in these regions could provide some constraint on the epoch of the accretion event that lead to the dust lane, tighter constraints on the assembly history of the outer parts of NGC 5626 (e.g. from deep imaging) would still be needed to distinguish between the above scenarios.

Taken together, the possible merger history shows remarkable resemblance to the Milky Way - Andromeda collision scenario described by Cox & Loeb (2008). They adopt the comparable masses and mass ratio as the 'm21g33rdRm' simulation from Bois et al. (2011) and the total baryonic mass in the simulation ($\log(M/M_{\odot}) = 11.1$) lies only slightly below that of NGC 5626. Furthermore, both simulations start at the same infall speed, and are relatively head-on. Unfortunately, neither include dust particles which makes it unable to verify the existence of a settled dust disk, or its survival time. However, one can speculate that a merger between the Milky Way and Andromeda produces a galaxy of the same class as NGC 5626.

ACKNOWLEDGEMENTS

Based on observations collected at the European Organisation for Astronomical Research in the Southern Hemisphere under ESO programme 60.A-9337(A). SV received support of the UGent BOF fund and the FWO mobility fund.

REFERENCES

```
Arnold R., de Zeeuw P. T., Hunter C., 1994, MNRAS, 271, 924
```

```
Bacon R., et al., 2010. p. 773508, doi:10.1117/12.856027
Battaglia G., Fraternali F., Oosterloo T., Sancisi R., 2006, A&A,
   447, 49
Bois M., et al., 2011, MNRAS, 416, 1654
Boselli A., Gavazzi G., 2006, PASP, 118, 517
Cappellari M., 2002, MNRAS, 333, 400
Cappellari M., 2016, ARA&A, 54, 597
Cappellari M., Copin Y., 2003, MNRAS, 342, 345
Cappellari M., Emsellem E., 2004, PASP, 116, 138
Cappellari M., et al., 2006, MNRAS, 366, 1126
Cappellari M., et al., 2007, MNRAS, 379, 418
Cappellari M., et al., 2011a, MNRAS, 413, 813
Cappellari M., et al., 2011b, MNRAS, 416, 1680
Cox T. J., Loeb A., 2008, MNRAS, 386, 461
Debattista V. P., Mayer L., Carollo C. M., Moore B., Wadsley J.,
   Quinn T., 2006, ApJ, 645, 209
Emsellem E., et al., 2007, MNRAS, 379, 401
Emsellem E., et al., 2011, MNRAS, 414, 888
Emsellem E., Krajnović D., Sarzi M., 2014, MNRAS, 445, L79
Falcón-Barroso J., et al., 2011, A&A, 532, A95
Falcón-Barroso J., et al., 2017, A&A, 597, A48
Hoffman L., Cox T. J., Dutta S., Hernquist L., 2010, ApJ, 723,
   818
Hubble E. P., 1936, Realm of the Nebulae
Jarrett T. H., Chester T., Cutri R., Schneider S., Skrutskie M.,
   Huchra J. P., 2000, AJ, 119, 2498
Jesseit R., Cappellari M., Naab T., Emsellem E., Burkert A.,
   2009, MNRAS, 397, 1202
Kaviraj S., et al., 2012, MNRAS, 423, 49
Kormendy J., Bender R., 1996, ApJ, 464, L119
Kormendy J., Kennicutt Jr. R. C., 2004, ARA&A, 42, 603
Krajnović D., et al., 2011, MNRAS, 414, 2923
Mathieu A., Dejonghe H., 1999, MNRAS, 303, 455
Naab T., et al., 2014, MNRAS, 444, 3357
Puerari I., Pfenniger D., 2001, Ap&SS, 276, 909
Robertson B., Cox T. J., Hernquist L., Franx M., Hopkins P. F.,
   Martini P., Springel V., 2006, ApJ, 641, 21
Rogstad D. H., Lockhart I. A., Wright M. C. H., 1974, ApJ, 193,
Sánchez-Blázquez P., et al., 2006, MNRAS, 371, 703
Sarzi M., et al., 2006, MNRAS, 366, 1151
```

This paper has been typeset from a TEX/LATEX file prepared by the author.

Viaene S., Sarzi M., Baes M., Fritz J., Puerari I., 2017, preprint,

Sarzi M., et al., 2010, MNRAS, 402, 2187

Veale M., et al., 2017, MNRAS, 464, 356

Weijmans A.-M., et al., 2014, MNRAS, 444, 3340

(arXiv:1707.06237)